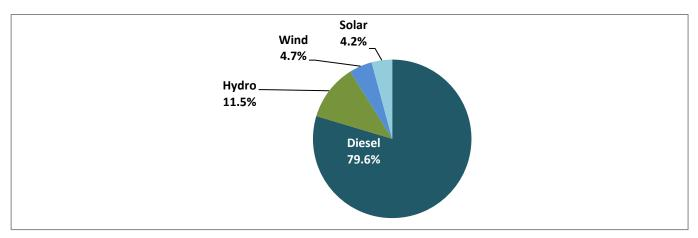


Electricity source

The graph below shows the different types of energy sources used to produce electricity in Vanuatu during the month of April 2021. The main energy source was diesel combustion that contributed 79.6 % of the total electricity produced. The hydro in Santo and Maewo (Talise) generated 11.5 % of electricity, while the windmills and solar panels contributed 4.7 % and 4.2 % respectively.



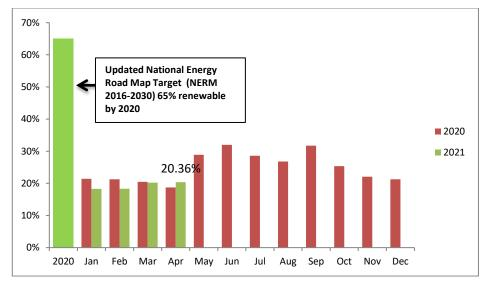
Electricity generation by area

The top part of the table below shows the total energy production from all available energy sources and the total quantity of diesel used to generate electricity in each concession areas during the month. The bottom part of the table reveals the respective contribution in % of the available energy generation sources in each concession area.

Apr-21	Port Vila	Luganville	Malekula- Lakatoro	Tanna	Ambae	Sola	Maewo	Malekula - Lorlow & Wintua	Port Olry
Total kWh Produced	4,936,111	1,036,613	110,511	131,512	8,056	4,089	4,216	2,512	15,544
Litres of diesel used	1,195,360	85,268	37,410	30,339	3,790	2,296	-	-	5,213
Diesel %	93.85%	27.76%	98.30%	97.82%	100.00%	100.00%	0.00%	0.00%	100.00%
Copra oil %	0.00%	0.00%	0.00%	0.00%	0.00%	0.00%	0.00%	0.00%	0.00%
Hydro %	0.00%	71.36%	0.00%	0.00%	0.00%	0.00%	100.00%	0.00%	0.00%
Wind %	6.15%	0.00%	0.00%	0.00%	0.00%	0.00%	0.00%	0.00%	0.00%
Solar %	0.00%	0.30%	1.70%	2.18%	0.00%	0.00%	0.00%	100%	0.00%

Renewable Energy Generation

The graph on the right presents the % portion of electricity generated from renewable energy sources¹ during the month in Vanuatu. The 2020 renewable contributions can be compared with the year-to-date renewable proportions for (YTD) 2021. Furthermore, it provides an overview on where <u>'Vanuatu</u> <u>renewable electricity generation'</u> stands in comparison to the NERM's² target.

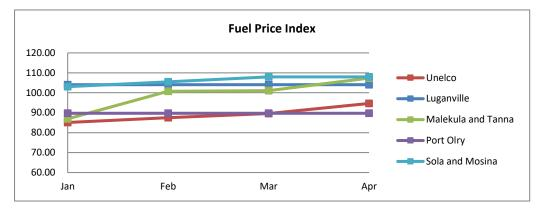


¹ Renewable sources include copra oil, hydro, solar and wind.

² Update National Energy Road Map 2016 – 2030. The target by 2020 is 65% generation from renewable energy sources.

Fuel cost index

Graph on the right discloses the fuel price index. It is not showing the price per liter of diesel but the evolution or movement of fuel price in 2021.



Electricity Price

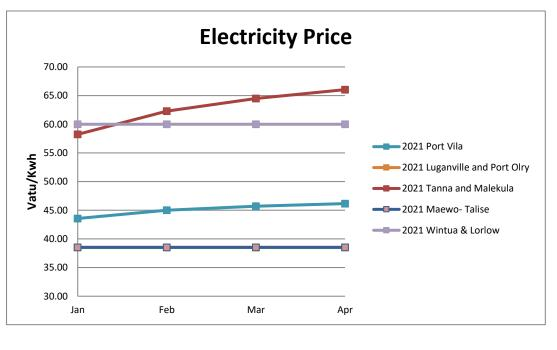
UNELCO³ tariff for the month of April 2021 is 46.16 Vatu/kWh. VUI⁴, DoE⁵ and the Wintua/Lorlow electrical Cooperative's⁶ applicable tariff of the same month is 38.52, 66.04 and 60 Vatu/kWh respectively.

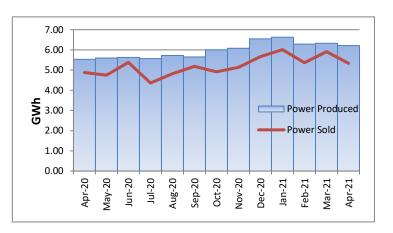
UNELCO and DoE's actual operational parameters for а reporting month are typically utilized to compute electricity tariff for the following month, for instance the March 2021 operational parameters were used to determine the April 2021 tariff.

Total Electricity Generated and Sold⁷ within the concession areas.

Total power produced decreased by 1.86 % from preceding month; comparing it with the equivalent month in previous calendar year, the total power generated increased by 17.1 %.

Total power sold during the month decreased by 9.9 % from previous month and increased by 13.8 % for the corresponding month in 2020.





³ Union Electrique du Vanuatu Limited, <<UNELCO LIMITED>>, supply electricity in Port Vila

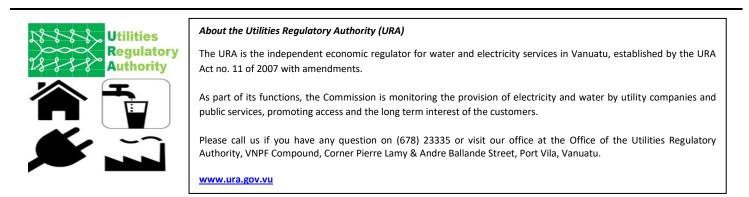
⁴ Vanuatu Utilities Infrastructure supplies electricity in Luganville and Port Olry (Santo), Sola (Banks) and Talise (Maewo).

⁵ The Department of Energy (DoE) supplies electricity in the Tanna and Malekula concessions since mid July 2020 and has commenced charging tariff in October of 2020.

⁶ Lakatoro cooperative is operating the newly established Solar grid at Wintua and Lorlow in Malekula. For more information visit the Department of Energy's website (www.doe.gov.vu)

⁷ Monthly energy sold in UNELCO's Concessions for the reporting month is estimated based on actual proportion of energy sold to total energy produced in comparable month for the previous calendar year.

The data utilized in creating this monthly energy snapshot does not include electricity production outside of a concession agreement or MOU.



The URA welcomes suggestions and feedbacks from readers of this monthly energy snapshot report. Any readers desiring to seek clarity of this report are encouraged to seek clarity from the URA should they do not understand any part of this report.